



Enjoy a relaxing, sporty and sensational getaway!

Mini Freestyle are compact and lightweight easy-to-tow caravans, with the exclusive advantage of a height of less than 2 m thanks to their pop-up roof (MINI + SPORT EDITION).



To discover the world of compact caravans!

www.mini-freestyle.com



ADVANTAGES



Page 4





Pages **14 - 17** Within the limits of available stocks.





THEIR INCOMPARABLE ASSETS

DON'T STOP THERE:



Dimensions

- MINI & SPORT EDITION : Height of less than 2 metres (no increase in the motorway toll cost)
- Can be parked in your garage
- Easy to drive
- Access all areas: suitable for weekend breaks as well as longer holidays
- Low fuel consumption
- Practical volumes, reduced weight

Design

- XPS STYROFOAM™ insulation
- Polyester bodywork: better resistance against impacts and weather conditions
- Natural ventilation thanks to the canvas pop-up
- Tri-combi refrigerators (Gas, 12 V or 230 V)



Consult our website for more information on our ranges of low-profile caravans!

www.mini-freestyle.com











For 2 people



L: 3,95 m H: 1,98 m



From 750 kg

- · XL width entrance door
- Roof in reinforced polyesters
- Dining area that can be transformed into a large bed, 140x190 cm
- Shock absorbers
- Refrigerator, 85 L
- Stainless steel 2-ring hob and sink















For 2 people



L: 4,42 m H:1,98 m



From 750 kg

Equipment as standard

- Reinforced polyester roof
- Shock absorbers
- Stainless steel double hotplate + sink
- 85 l fridge

- Dining area that can be transformed into a large bed 140x190 cm
- Toilet cubicle with WC and wash basin



Do you want more technical details? www.mini-freestyle.com





+ Easy access to the rear kitchen









For 2 people



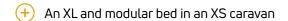
L: 4,42 m H: 1,98 m



From 750 kg

- XL width entrance door
- Roof in reinforced polyesters
- Shock absorbers

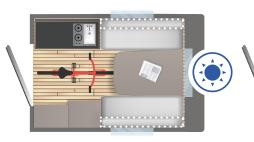
- Refrigerator, 85 L
- Stainless steel 2-ring hob and sink

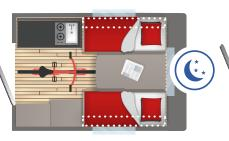


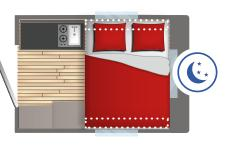












The MINI FREESTYLE 300 RACING EDITION

is optimised to allow you to share your passion wherever you go.

Practical with or without a motorcycle, it has a lifting floor with a ramp, and 2 sleeping configurations (twin beds and large bed) to give you the choice of sleeping with or without your bike.





For 2 people



L: 4,42 m H: 1,98 m



From 1050 kg

Equipment as standard

- Large door at the rear
- Roof and sides in reinforced polyesters
- · Dining area that can be transformed into a large bed, 184x190 cm
- Refrigerator, 70 L

- Stainless steel 2-ring hob and sink
- Standard motorcycle transport equipment
- + Safety Pack: see details on page 19.





Do you want more technical details? www.mini-freestyle.com



Electric winch as standard









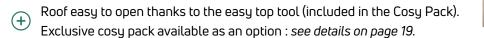


L: 5,33 m H: 2,00 m



From 1000 kg

- Roof in reinforced polyesters
- Shock absorbers
- Stainless steel 3-ring hob
- Refrigerator, 85 L
- Fixed fresh watertank 45L
- Permanent front bed 149X187
- Rear dinette convertible into 1-person bed 190x675
- + Safety & shower packs available as an option: see details on page 19.




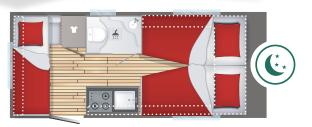












Do you often travel as a family and/or with friends and want to enjoy more comfort on your travels? The **EXCLUSIVE LINE 442** is made for you!

Spacious and comfortable, you can configure this caravan to meet all your needs, especially in terms of sleeping arrangements.





For 3 people



L: 5,91 m H: 2,00 m



From 1050 kg

- Roof in reinforced polyesters
- Shock absorbers
- Stainless steel 3-ring hob
- Refrigerator, 85 L
- Fixed fresh watertank 45L
- Rear dinette converts into 1-person bed 190x675
- + Safety & shower packs available as an option: see details on page 19.
- · Twin beds convertible into a king-size bed
- Roof easy to open thanks to the easy top tool (included in the Cosy Pack). Exclusive cosy pack available as an option: see details on page 19.









Technical Characteristics	MINI 270	MINI 290	MINI 300	SPORT EDITION
BERTHS	2	2	2	2
DIMENSIONS				
verall length	3,95	4,42	4,42	4,42
cternal body length	2,99 2,50	3,47	3,47	3,47
nternal length	2.50	2,97	2,97	2,97
ternal height	1,87	1,87	1,87	1,87
erall width	2,03	2,03	2,03	2,03
	1.00	2,03	2,03	2,03
ernal width	1,90	1,90	1,90	1,90
erall height (roof closed)	1,98	1,98	1,98	1,98
erall height (roof open)	2,33	2,33	2,33	2,33
ont door size (mm)	1230x980	1411x530	1230x980	1230x980
rning length +/-5%	X	X	X	X
EIGHTS (kg)				
npty weight	566	595	659	742
ass in running order	583	612	676	759
	750	750	750	1050
ax authorized weight			750 (1000	1000
ministrative payload modification	750/1200	750/1200	750/1200	1050/1200
ITONOMY				
esh water jerrycan 20L	\checkmark	✓	✓	\checkmark
ockets 230V	3	3	4	4
ked fresh watertank 45L + 30-litre waste water tank	X	Ö	×	Ö
EDROOM	/ `		/	
	190x140	190x140	190x186	190x184
tting group transformable into a bed (cm)				
ar dinette convertible into 1-person bed	X	X	X	X
rmanent front bed	X	X	X	X
sisted base opening	X	X	X	X
atted bed frame	X	X	X	X
vin beds convertible into a king-size bed	X	X	X	X
TCHEN	/ \	· · · · · · · · · · · · · · · · · · ·	/	~
TOTIEN	✓ 85L	✓ 85L	√ 85L	√70L
ree-way Fridge (12V/230V/GAS)				
ainless steel sink	X	\checkmark	X	X
ainless steel cooking plate with 2 gas burners	\checkmark	X	✓	✓
Burner stainless steel stove	X	\checkmark	X	X
Burner stainless steel stove	X	X	X	X
ATHROOM				
ssette toilet	X	√	X	
		v		
QUIPMENT	V		V	
orage unit under washbasin	X	✓.	X	X
orner washbasin	X	✓	×	X
ooden shower duck board	X	0	X	0
Ilvanized chassis and drawbar	✓	✓	✓	✓
dependant wheel with shock absorbers	✓	✓	✓	✓
itomatic braking by recoil inertia	· ✓	·	· · · · · · · · · · · · · · · · · · ·	· /
uminum wheels	X	×	×	<u>,</u>
neel trims	✓,	√	√	X
lyester side walls	✓.	√	√	√
RP side skirt	✓	\checkmark	√	✓
width entrance door	✓	X	✓	✓
P roof with canvas roof extension	✓	√	✓	✓
uble-paned opening window	· ✓	√	✓	
int window	V	V	V	v
ar window		×		
	X	ν,	X	×
D Awning light	X	√	√	√
s bottle storage	\checkmark	\checkmark	\checkmark	\checkmark
p-up roof Insulation	Ο	Ο	Ο	Ο
s strut assisted roof lift	X	X	X	X
mbined blinds & fly nets	\checkmark	, , , , , , , , , , , , , , , , , , ,	→	~
D apatlights for reading with LICP	V	×	V	· · · · · · · · · · · · · · · · · · ·
ED spotlights for reading with USB	·	•	· · · · · · · · · · · · · · · · · · ·	V ,
ansformer/charger module 230V/12V including ground fault circuit breaker	✓.	✓.	√	√ .
e equipment TV : SAT and 230V sockets	✓	✓	\checkmark	✓
ectric winch	X			✓
		X	X	v



EXCLUSIVE 380 EXCLUSIVE 442

CACCOSITE 200	
3	3
•	
5,33	5,91
4,38	4,88
3,91	4,40
1,95	1,95
1,90	
2,03	2,03
1,90	1,90
2.00	2.00
2,33	2,33
1411x530	1411x530
6,71	7,28
862	925
879	942
1000	1050
1000/1300	1050/1300
1000/1000	1030/1000
X	X
5	4
	4
✓	✓
X	X
190x675	190x675
149x187	X
X	X
√	√
×	2x95x195 ou 190x195
~	2x30x130 0a 130x130
√ 85L	✓ 85L
√ 65L	V 63L
v v	V
X	<u> </u>
X,	X
✓	× × ✓
✓	✓
✓	\checkmark
\checkmark	\checkmark
✓	✓
✓	√
· /	· ✓
✓ ✓ ✓ ✓ ✓	·
· /	<i>'</i>
v V	v V
×	^
V /	V
× × •	V
X	X _.
✓	✓
✓	\checkmark
✓	X
✓ ✓ ✓	✓
	√
· /	·
· /	· /
✓	V
V	V
✓ ✓ ✓ ✓	√
\checkmark	\checkmark
✓	✓
\checkmark	. /
· ·	V
×	×
× ×	\frac{\fir}\frac{\frac{\frac{\frac{\frac{\frac{\frac{\frac{\frac{\

Pack and options	MINI	SPORT EDITION	EXCLUSIVE LINE
Arctic Pack (17kg) Insulating extension 2200 gas heater	0	0	X
Safety Pack (31kg) • AKS stabiliser 3004 • Spare-wheel	Ο	\checkmark	\checkmark
Shower Pack (20/26 kg) Boiler Shower layout Fixed fresh watertank 45L Fixed waste watertank 30L Exterior handshower socket	O ¹⁾	O ²⁾	✓
Cosy Pack (14/35 kg) Luggage door (75x30cm) Flyscreen Battery trunk with pre-equipment TV bracket	Ο	0	O + electric roof lift EASY TOP roof lift

Options	• Fabric CLOUD (Okg)	X	X	0
	• Transport of bicycles (16 kg)	O ³⁾	X	0
	• Transport of motocycles (18 kg)	O ₃₎	\checkmark	X
	• TRUMA Gasheater 2200 (14 kg)	X	X	Ο

 \checkmark STANDARD OOPTIONAL XNOTAVAILABLE











